

In vitro ADME & PK

Human MRP Efflux Transporter Substrate Identification (MRP2, MRP3, MRP4) for Screening or Regulatory Reporting Purposes

Background Information



Membrane transporters can have clinically relevant effects on the pharmacokinetics and pharmacodynamics of a drug in various organs and tissues by controlling its absorption, distribution and elimination.'

²FDA Guidance for Industry – In Vitro Drug Interaction Studies - Cytochrome P450 Enzymeand Transporter-Mediated Drug Interactions (January 2020)

- MRP2 (multidrug resistance associated protein 2; ABCC2), MRP3 (ABCC3) and MRP4 (ABCC4) are ATP binding cassette (ABC) efflux transporters which are located on the brush border membrane of enterocytes (MRP2), the canalicular membrane (MRP2) or sinusoidal membrane (MRP3, MRP4) of hepatocytes, the brush border membrane of renal proximal tubule epithelial cells (MRP2, MRP4) and at the blood-brain barrier (MRP4)¹.
- Consequently, these efflux transporters influence the absorption, distribution, metabolism and excretion of drugs/and or metabolites within the body.
- The International Transporter Consortium (ITC)¹ indicate that because MRP2, MRP3 and MRP4 are important determinants of hepatobiliary disposition of polar drug metabolites, for example glucuronide conjugates, then being a substrate of these transporters may contribute to the overall victim and perpetrator DDI potential of the parent drug.
- Cyprotex's MRP efflux transporter substrate identification assay determines if your compound is a substrate of these key hepatobiliary transporters.

Protocol

Test System

Sf9 insect cell-derived or mammalian (HEK293) cell-derived inside-out membrane vesicles overexpressing a single transporter (MRP2, MRP3 or MRP4) incubated in the presence of ATP and AMP (absence of ATP)

Test Article Concentrations

Screening study:

- Single concentration (typically 1 µM), single timepoint for 7 compounds
- Two concentrations (typically 1 and 10 µM), single time point for 3 compounds
- Two concentrations (typically 1 and 10 μM), two time points for a single compound

Regulatory study:

 Typically 1, 10, 50 and 100 µM (depending on customer requirements) plus inhibition at two substrate concentrations (two time points)

Time Points

Typically, 10 min or 10 and 20 min (depending on customer requirements)

Analysis Method

MicroBeta® scintillation counter (radiolabelled substrates)

LC-MS/MS analysis (non-radiolabelled substrates)

Data Delivery

Cellular uptake and fold accumulation Written report available on request

Related Services

P-gp BCRP Human SLC Transporters

Figure 1

Uptake of [3H]-estradiol 17B-glucuronide (30 μ M) in MRP2 membrane vesicles with ATP or AMP in the presence and absence of the inhibitor MK-571 (300 μ M).

To confirm ATP-dependent transporter involvement in the uptake of estradiol 17β-glucuronide in the MRP2 membrane vesicles, the inhibitor MK-571 was included in the incubations. This reduced the uptake to similar levels (< 2 fold) as observed in the plus AMP background condition.

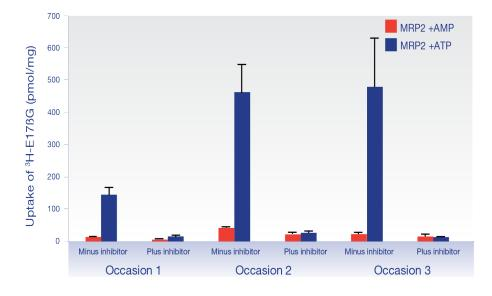


Figure 2

Uptake of [³H]-estradiol 17β-glucuronide (1 μ M) in MRP3 membrane vesicles with ATP or AMP in the presence and absence of the inhibitor terfenadine (300 μ M).

To confirm ATP-dependent transporter involvement in the uptake of estradiol 17β-glucuronide in the MRP3 membrane vesicles, the inhibitor terfenadine was included in the incubations. This reduced the uptake to similar levels (< 2 fold) as observed in the plus AMP background condition.

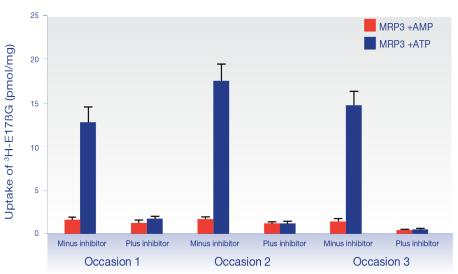
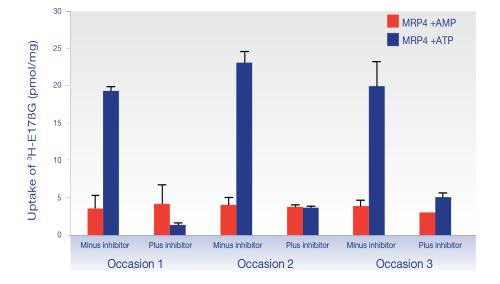


Figure 3

Uptake of [³H]-estradiol 17β-glucuronide (1 μ M) in MRP4 membrane vesicles with ATP or AMP in the presence and absence of the inhibitor MK-571 (10 μ M).

To confirm ATP-dependent transporter involvement in the uptake of estradiol 17β-glucuronide in the MRP4 membrane vesicles, the inhibitor MK-571 was included in the incubations. This reduced the uptake to similar levels (< 2 fold) as observed in the plus AMP background condition.



References

¹ Zamek-Gliszczynski MJ et al., (2018) Transporters in Drug Development: 2018 ITC Recommendations for Transporters of Emerging Clinical Importance. Clin Pharmacol Ther 104(5); 890-899.

FDA Guidance for Industry – In Vitro Drug Interaction Studies - Cytochrome P450 Enzyme- and Transporter-Mediated Drug Interactions (January 2020)

